LUMINA-DIAMOND KNURLED

8411 Lever Set 8411D..... Dummy Lever 8212..... Passage Set*

8415 Privacy Set - Separate*

8414..... E85 Entrance Set

Lever Set Includes Levers only

Dummy Lever Includes single Lever and 1152 Dummy Mount

> Passage Set* Includes Levers and 1172 Tubular Latch - 57mm b/s

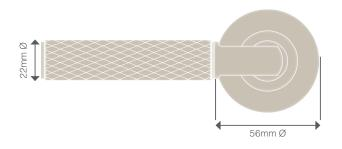
> Privacy Set*

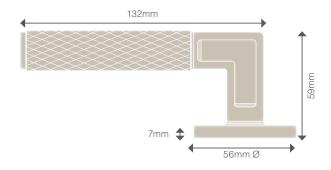
Includes Levers, 1172 Tubular Latch and 8410 Turn & Release Privacy Set - 57mm b/s

> Entrance Set

Includes Levers, 1403 or 1143 Euro Mortice Lock (finish dependent), 1148 Euro Cylinder & Turn and 8420 Euro Escutcheons - 60mm b/s

Available with standard or magnetic latches. To upgrade any passage or separate privacy (auxiliary) set to magnetic latches simply add an 'M' to the end of the existing 4 digit code.





Specs

- > Constructed from solid brass
- Suits door thicknesses of 35-50mm
- For door thicknesses that exceed this, custom spindles and alternative fixings will need to be sourced
- Suitable for interior and exterior use

Installation

- > 57mm backset (see diagram) or magnetic latch 60mm
- > 42mm screw centres Thru fixing supplied
- > Passage Set installation shown
- Inside hole for spindle can be 22-25mm diameter
- Through screw holes can be drilled at 3 & 9 o'clock OR 12 & 6 o'clock positions.

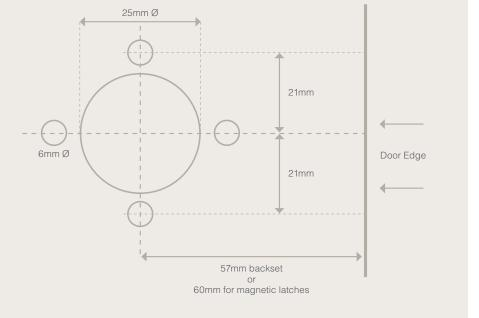


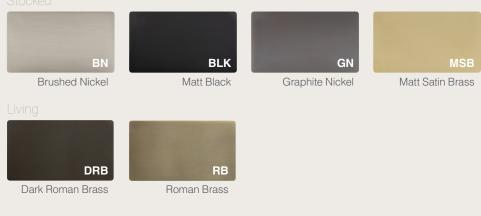
Diagram is not to scale, please refer to fitting instructions here.

LUMINA-DIAMOND KNURLED



=inishes

Stocked



To view this handle style in each finish option, visit our website and enter any product code listed on page 1 of this document.

Care & Maintenance

Stocked Finishes

To protect your handles we suggest cleaning the surface of your hardware periodically with a warm soapy lightly dampened cloth to remove any build-up of dust and grime that may cause corrosion and affect the integrity of the finish. Then simply dry thoroughly with a clean, soft cloth. Minimum of monthly cleaning of door handles is recommended for both finish preservation and general hygiene.

Atmospheric conditions, salt deposits, acids, caustic agents, cement or dust on construction sites all have the potential to cause discolouration to the surface.

Please avoid using any metal polishes, abrasive cleaners, scorers or rough cloths that may damage or scratch the hardware and do not spray or immerse the hardware in liquid to clean.

Living Finishes

The living finishes will naturally patina over time with general use. As with all living and aging finishes, it is recommended to clean the surface periodically with a damp soapy cloth to remove any build up of dust and grime that may cause corrosion and affect the integrity of the finish.

Roman Brass and Dark Roman Brass can be preserved by gently applying a thin oil layer to the surface from time to time. Wipe a thin layer of olive oil (or similar) over the handle then with a clean cloth wipe again to remove any excess on the surface.