# Polaris

The Halo range has been designed as the ideal solution to retrofitting projects, with the large rose perfectly covering any existing 54mm holes in the door achieving a smart and contemporary look on original doors.

### Rose

9221D.....Dummy Lever

9222.....Passage Set

9227......Passage Set - 70mm Backset

9225.....Privacy Set - Integrated

9228......Privacy Set - Integrated - 70mm Backset

> Dummy Set Includes single Lever Handle and 1152 Dummy Mount

> Passage Set Includes Levers and 1357 Tubular Latch - 60mm backset

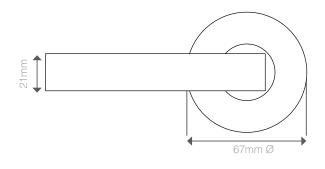
 Passage Set - 70mm Backset Includes Levers and 1101 Tubular Latch - 70mm backset

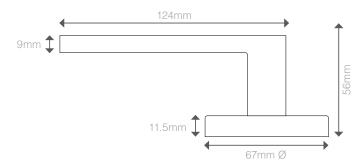
> Privacy Set - Integrated Includes Levers, 1358 Tubular Privacy Latch - 60mm backset

> Privacy Set - Integrated - 70mm Backset Includes Levers, 1359 Tubular Privacy Latch - 70mm backset



## Dimensions



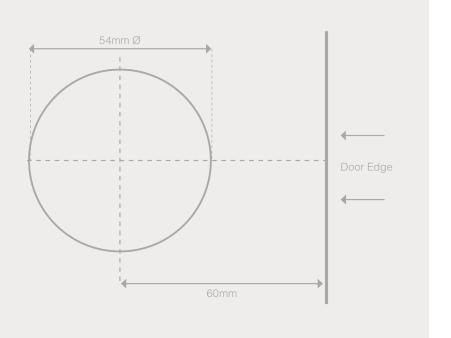


## Specs

- Large rose perfectly covers existing 54mm holes when retrofitting
- > Constructed from solid aluminium
- Suits door thicknesses of 32–55mm
- For door thicknesses that exceed this, custom spindles and alternative fixings will need to be sourced
- > Not for external use

#### Installation

- > 60mm backset (see diagram)
  - > 70mm backset options available
- > 54mm drillout hole
- > Passage Set installation shown



Polaris Halo

# Finishes Stocked



To view this handle style in each finish option, visit our website and enter any product code listed on page 1 of this document.

## Care & Maintenance

#### **Stocked Finishes**

To protect your handles we suggest cleaning the surface of your hardware periodically with a warm soapy lightly dampened cloth to remove any build-up of dust and grime that may cause corrosion and affect the integrity of the finish. Then simply dry thoroughly with a clean, soft cloth. Minimum of monthly cleaning of door handles is recommended for both finish preservation and general hygiene.

Atmospheric conditions, salt deposits, acids, caustic agents, cement or dust on construction sites all have the potential to cause discolouration to the surface.

Please avoid using any metal polishes, abrasive cleaners, scorers or rough cloths that may damage or scratch the hardware and do not spray or immerse the hardware in liquid to clean.