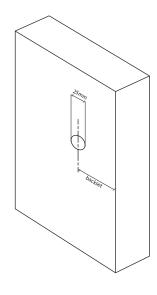


FITTING INSTRUCTIONS

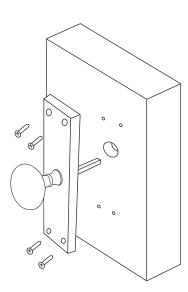
0800 607 028 sales@windsorhardware.co.nz windsorhardware.co.nz

TRADITIONAL LONGPLATE LEVER SET

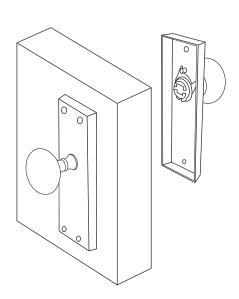
Product codes: 3002 3004 3006 3008 4002 4004 5003 5132 5148 5149 5179



- Establish the height and position for the handles/knobs on the door.
- 2. Mark the face of the door each side for drilling a 25mm diameter spindle hole. Match the backset measurement of the passage doors throughout your home. For clean cut-outs, drill from both sides, meeting in the middle of the door.
- Mark and drill pilot holes on each side of the door in the positions of the screw holes in the plates of the handles/knobs.



- Insert the spindle into one handle/knob.
- 5. Slide the handle/knob with the spindle attached into the spindle hole ensuring that it sits straight on the door face.
- Install the handle/knob by screwing the plate to the door with the wood screws provided.



- 7. Slide the handle/knob on the opposite side of the door onto the spindle ensuring that it sits straight on the door face.
- Install the handle/knob by screwing the plate to the door with the wood screws provided.